## **MESH**

#### UPRIGHT/FREESTANDING

#### 5 HEIGHTS

38/74/110/146/182 cm (+ runner leg H 2 cm/profile leg 13 cm)

#### 3 WIDTHS

45/80/100 cm

#### 2 DEPTHS

36/46 cm

Each base unit is optionally available with or without continuous outer side panels on both sides. The standard base unit does not have a back panel. A continuous back panel is optionally available. LED lighting is only available in combination with a back panel.

The glass cabinet always features Parsol glass doors. The finish for outer side panels and back panel can always be individually selected.

#### 2 BASE VARIETIES<sup>1</sup>

		_Matt lacquer	Powder-coated <sup>2</sup>	Chrome	
Runner leg	H 3 cm		•		
Profile leg	H 13 cm	•	•	•	
		1) All base var	ieties with height ad		

2) Only in PU43 coal.

### 6 VARIETIES

	Matt lacquer	Textured-finish lacquer	Powder-coated <sup>1</sup>	PERF. PLATE Matt lacquer	Veneer	Parsol glass	Chrome
Profile	•		•				•
Shelves	•	•			•		
Inside box	•	•			•		
Front base unit	•				•		
Front glass cabinet						•	
Exterior	0	•		•	•	٠	
Cover panel	•	•		•	•	•	
Continuous back panel	•			•	•	•	
Tabletop	•	•			•		
Table leg	•		•				•
Cable opening tabletop	•	•					

1) Powder-coated finishes only available in the two colors PU01 white / PU43 coal.

#### ACCESSORIES

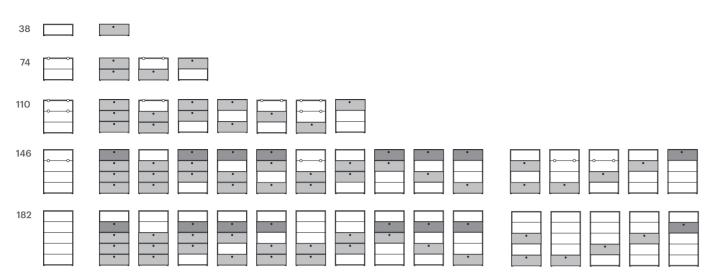
Bookend

LED-lighting (only available in combination with a continuous back panel) Cable opening profile top/bottom Cable opening inside box Cable opening tabletop Interior drawer Hanging file Pin insert Lock for handle

64 MESH MESH 65

# **BASE UNIT**

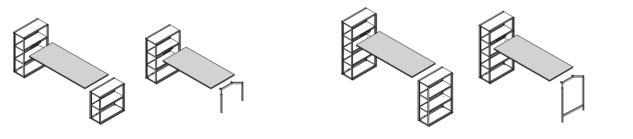
#### **OPEN** DRAWER/FLAP H 38



All modules are available in 3 widths: 45/80/100 cm.

Explanation: Drawer or flap Flap ->-----> Desk connection possible

## TABLE SOLUTIONS



The table solution consists of a tabletop including traverse for single-sided and two-sided connection to profile and/or table leg.

2 heights

74/110 cm 160/180/200 cm (additional plate lengths on request) 45/80/100 cm 3 lengths 3 widths

## SINGLE DESK



74 cm 160/180/200 cm (additional plate lengths on request)

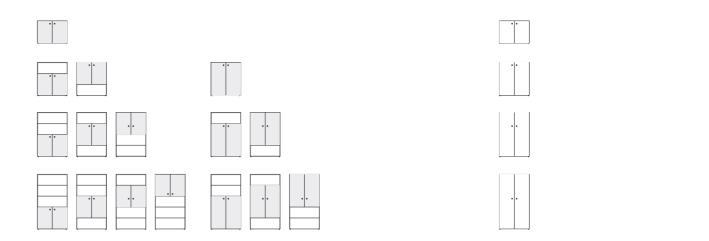
1 height 3 lengths 2 widths

# BASE UNIT (CONTINUATION)

**GLASS CABINET** 

DOOR H 74

**DOOR H 110** 



All modules are available in 3 widths: 45/80/100 cm.

## **ROLL CONTAINER**



1 height 1 width 1 depth

62 cm (container H 56 cm + rollers H 6 cm) 45 cm 56 cm

Explanation: Drawer

Door

66 MESH MESH 67